

Here, the name speaks for itself! The Austroflamm Woody with it's elegant wooden base and handle (a combination of beech and natural walnut) captivates at first glance. Just as striking is the oval cast door in portrait format and the bevelled lid. The perfect partner for the Woody is our beautiful and practical wood box. Of course, this is also available as an accessory to any other fire.

Modern stoves need inspirational design and enormous developments in the area of combustion technology. A fundamental example is the firebox lining: For all Austroflamm stoves these important parts are made out of "Keramott". Keramott is a special product developed exclusively by Austroflamm. This material excels by creating an exceptional ratio between thermal insulation and heat conduction. As a consequence the combustion chamber reaches higher temperatures sooner. A clean, low-emission combustion, keeping the glass exceptionally clean and the firebricks white.







Clou Xtra

The Clou Xtra by Austroflamm combines proven heat storage technology with exceptional design. Xtra technology guarantees you more hours of heat storage without the need for refilling. The large firebox of approx. 390mm (h) x 432 mm (w) x 245 mm (d) is closed off by an equally large fire door, the main feature being the round design. This allows you to look at the fire as through a porthole. The interior lining of the combustion chamber is made of special ceramic clay that creates a special relationship between thermal insulation and thermal output. The result—a design quickly creating high combustion chamber temperatures!



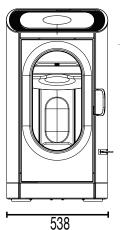


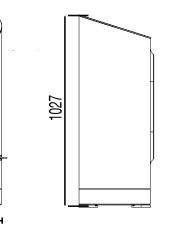




Woody







DIMENSIONS

SPECIFICATIONS

Approx. heat area up to

Heat output

Efficiency

Emissions

Flue diameter

Weight

| Width | 538mm |
|--------|--------|
| Height | 1027mm |
| Depth | 399mm |

| 1027mm | Wath | 70011111 |
|------------|--|----------|
| | Depth* | 1050mm |
| 399mm | * Depth includes a min 650 in front of the unit | |
| | CLEARANCES TO COMBUSTIBLE WALL | |
| | with solid 8" flue shield | |
| 135kilos | Sides | 450mm |
| 7.0kW | Rear | 600mm |
| 8-12sq | | |
| 64% | with a 25mm thick skamotec rear wall shield (fixed to wall) | |
| 1.0g/kg | Sides | 450mm |
| 152mm (6') | Rear | 250mm |

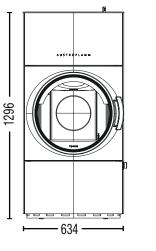
HEARTH REQUIREMENTS

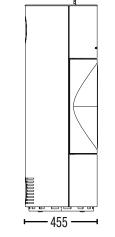
\//idth

Thickness (bellis board or similar)

Clou Xtra







| DIMENSIONS | | _ HEARTH REQUIREMENTS |
|-------------------------|------------|--|
| Width | 634mm | Thickness (bellis board or similar) |
| Height | 1296mm | Width |
| Depth | 455mm | Depth* |
| | 10011111 | * Depth includes a min 650 in front of t |
| SPECIFICATIONS | | CLEARANCES TO COMBUSTIBLE WA |
| Weight | 295kilos | with solid 8" flue shield |
| | | - Sides |
| Heat output | 10.7kW | – Rear |
| Approx. heat area up to | 10-15sq | |
| Efficiency | 62% | with a 25mm thick skamotec rear |
| Emissions | 1.1g/kg | - shield (fixed to wall) |
| | 1.19/19 | Sides |
| Flue diameter | 152mm (6') | Rear |
| | | |

| Width | 890mm |
|--|--------|
| Depth* | 1115mm |
| * Depth includes a min 650 in front of the uni | t |
| CLEARANCES TO COMBUSTIBLE WALL | |
| with solid 8" flue shield | |
| Sides | 550mm |
| Rear | 275mm |

550mm 125mm

The information in this brochure is to assist you in your choice of a suitable fire. It is not intended to be all the information required to install the fire and does not replace the installation manual which provides more detailed information. In the interest of product development Austroflamm reserves the right to change specifications without prior notice.

18mm

700mm

Your Austroflamm dealer

castworks home heating specialists

DISTRIBUTORS FOR



18mm

castworks.com.au